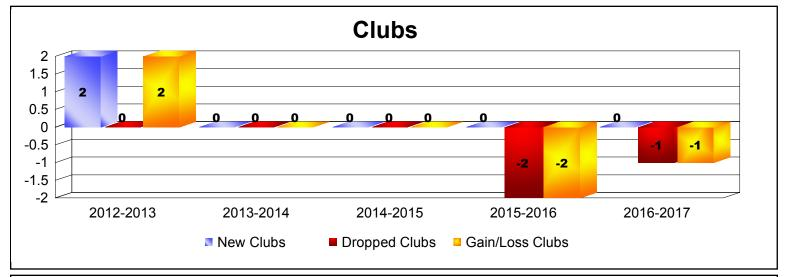
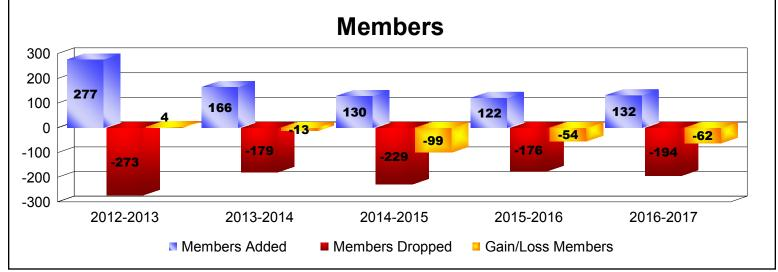
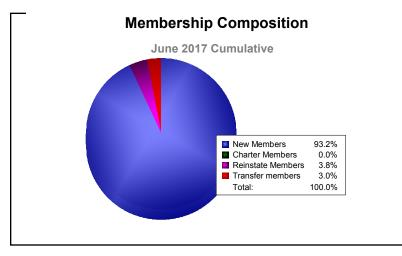
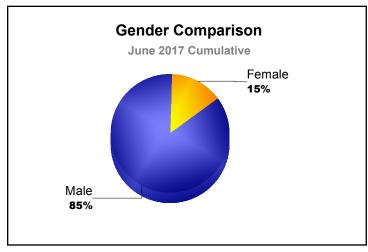
District 104E6 As of June 2017 Cumulative

Year	New Clubs	Dropped Clubs	Gain/ Loss Clubs	New Members	Charter Members	Reinstate Members	Transfer Members	Total Member Added	Total Members Dropped	Gain/ Loss Members
2012-2013	2	0	2	221	42	5	9	277	-273	4
2013-2014	0	0	0	154	1	7	4	166	-179	-13
2014-2015	0	0	0	129	1	0	0	130	-229	-99
2015-2016	0	-2	-2	119	0	2	1	122	-176	-54
2016-2017	0	-1	-1	123	0	5	4	132	-194	-62
Average	0	-1	0	149	9	4	4	165	-210	-45









MBR0065 Page 1 of 1 7/21/2017 12:51:45PM